
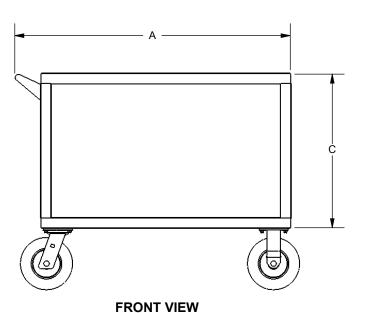
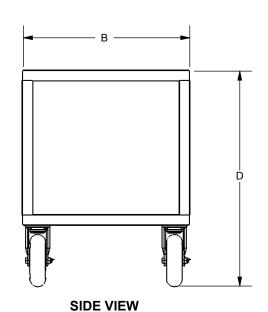
	REVISIONS					
	DWN	REV.	DESCRIPTION	DATE	APPROVE	
P VIEW	DWF	Е	Drawn to SW - Added ST Cart Dimensions	7/29/2014	¥	







APPLICATION



DIMENSIONS							
MODEL	Α	В	С	D			
2500	40.00"	23.00"	24.00"	33.25"			
	1.02M	584mm	609mm	845mm			
2500 ST	43.00"	26.00"	24.00"	33.25"			
	1.09M	660mm	609mm	845mm			

		THIRD ANGLE PROJECTION	PROPRIETARY NOTICE THIS DRAWING AND INFORMATION CONTAINED WITHIN IS PROPRIETARY TO THUNDER SCIENTIFIC AND CANNOT BE COPIED OR REPRODUCED WITHOUT SPECIFIC WRITTEN PERMISSION					
	2500	TOLER	ANCES	DRAWN	Fischer	4/14/1997		
NEXT ASSY	USED ON	.XXX	±.010	CHECKED	nf	4/14/1997		

ISSUED

4/14/1997

±.50° UNLESS NOTED OTHERWISE

Cart Mechanical Dimensions SIZE DWG. NO. REV **E** 97D25926 SCALE: 1:15 WT.163.04 SHEET 1 OF 1

Thunder Scientific Corporation 623 Wyoming S.E. Albuquerque, NM 87123